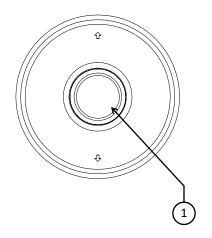
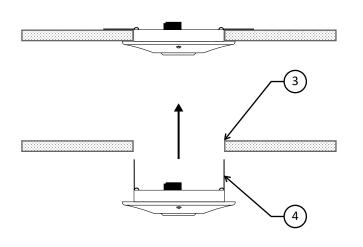


### SMART OCCUPANCY SENSOR PART # SMAOS-L/H

## FRONT OF OCCUPANCY SENSOR



#### **RECESSED MOUNTING**

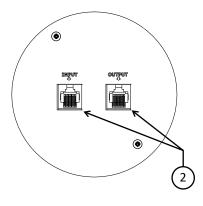


#### **NOTES**

SYMBOLS AS SHOWN
ON SUBMITTAL AND
CONSTRUCTION
DOCUMENTS

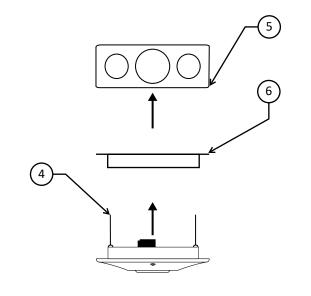
- 1. PIR FRESNEL LENS AND LED INDICATOR (SEE CONNECTIVITY PAGE FOR LED INDICATION)
- 2. SMART PORTS MINIMUM CAT 5 CABLE <u>DO NOT CONNECT TO</u> BRANCH PORTS
- 3. 3-1/2" DIAMETER OPENING. 3-5/8" HOLE SAW FOR 3" CONDUIT IS ALLOWED
- 4. MOUNTING SPRINGS
- 5. STANDARD 4 SQUARE BOX
- 6. CIRCLE MUD RING FOR 4 SQUARE BOX
- 7. HEXAGONAL ELECTRICAL BOX
- 8. SNAP RING REQUIRED FOR MOUNTING TO HEXAGONAL ELECTRICAL BOX (SOLD SEPARATELY)

## BACK OF OCCUPANCY SENSOR

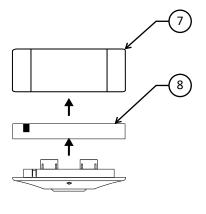


LABELED INPUT AND OUTPUT PORTS ARE FOR CABLE IDENTIFICATION ONLY - PORTS ARE ELECTRICALLY IDENTICAL & CAN BE INTERCHANGED.

# 4 SQUARE WITH MUD RING MOUNTING



# HEXAGONAL ELECTRICAL BOX MOUNTING



**Touché Lighting Controls (a Product of ESI Ventures)** 

NOTE:

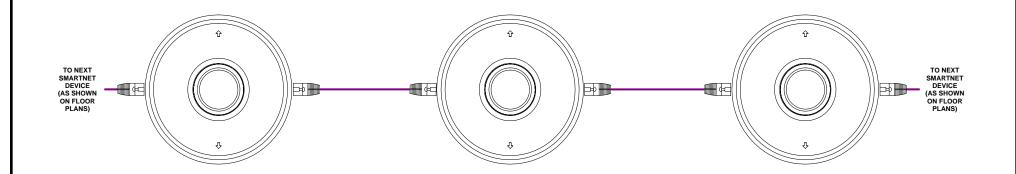
A: 2085 Humphrey Street, Fort Wayne, IN 46803 T: 888.841.4356 W: ToucheControls.com Page 1 of 2 v1.9



### **SMART OCCUPANCY SENSOR CONNECTIVITY**

### PART # SMAOS-L/H

CABLE TYPES			
LINE ID	DESCRIPTION	TYPE	NOTES
	SMART	CAT 5 (MIN)	TOTAL SMARTNET LENGTH NOT TO EXCEED 400'



LED INDICATION						
LED COLOR	DESCRIPTION	INDICATION MEANING	RECOMMENDATION(S)			
	BLUE	SENSES OCCUPANCY	NONE			
	GREEN	SENSOR IS FORCED VACANT	NONE			
BLINK	BLINKING GREEN	SENSOR HAS POWER BUT IS NOT COMMUNICATING WITH CONTROLLER	CHECK PATCH CABLE			
	RED	CONNECTED TO BRANCH PORT	CONNECT TO SMARTNET			
	OFF	NO POWER	CHECK PATCH CABLE			